

- Stringing
- Energy Automation
- Railway
- Trencher

TESMEC

2020-2023 Business Plan guidelines



www.tesmec.com



AMBROGIO CACCIA DOMINIONI

President & CEO

PAOLO MOSCONI

General Manager

MARCO PAREDI

CFO & IR

CARLO CACCIA DOMINIONI

Energy BU Director



- > 2020-2023 Business Plan guidelines
- > Rights issue



2010 IPO

2010-2019Investment & Diversification

Historical businesses:Stringing and Trencher

- Strategic **M&A** in the Rail, Energy Automation and Rental business
- Integration of know how & reorganization
- **Qualification** with key customers
- **Certification** of technological solutions











2020-2023 Next development

- Increase recurring revenues
- Focus on services and O&M orders & long term backlog
- **Consolidation** of the investment streams
- Key Development drivers:
- ENERGY TRANSITION
- DIGITALIZATION
- SUSTAINABILITY





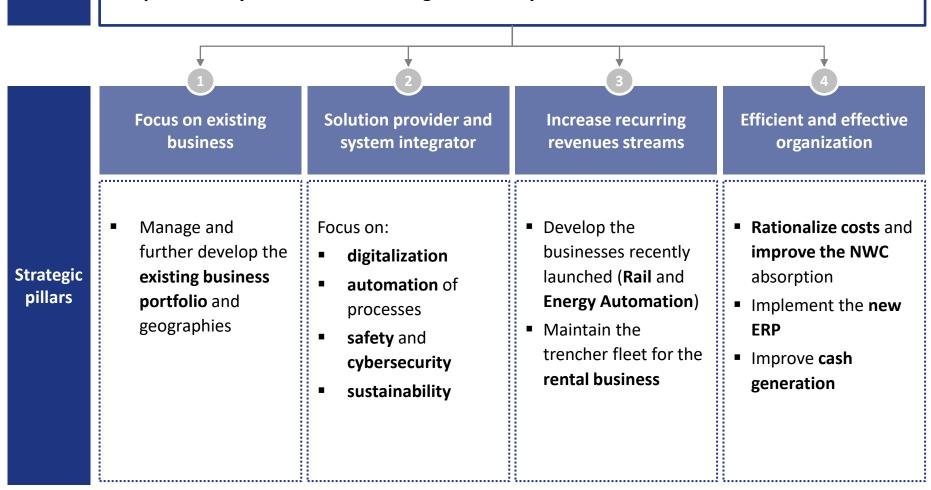
GREEN AND DIGITAL TECHNOLOGY TRENDS DRIVE MARKET OPPORTUNITIES

	MARKET							
	Telecom & Fiber	Energy & Renewables	Surface mining	Rail	Construction and utilities*	Pipeline		
Key Growth Drivers	 Increase in internet users and demand for high-speed internet Growth in demand for improved IT infrastructure especially in emerging economies 	 Environmental issues and greater focus on energy saving and efficiency Fastest growth of renewables in the electricity sector Trends related to electrification (e.g. electric cars) and cybersicurity 	 Growing attention to security standards resulting in increasing regulations on the use of explosives Need for technological changes to increase sustainability while reducing operational costs (smart mining) 	improvement and	• Demographic boom, new cities or enlargement of the existing ones (Africa and Asia) • Increasing investments in water pipes, irrigation/drainag e and wastewater management	 Oil and natural gas prices issue More restrictive regulations on aging pipeline in developed markets Growing gas demand (Asia-Pacific, Russia, Africa) and need for additional pipeline capacity 		
					* i.e. water and sewage lines			
BU								



Vision

Consolidate the position as solution provider in order to gain market shares and to increase the profitability and the cash flows generated by the business



Trencher business strategy



EQUIPMENT SUPPLIER

Design & production of trenchers able to work under extreme conditions

Sales business model



FULL-SERVICE PROVIDER

Digital and connected systems Complete package of business models (sales, rental..)



INTEGRATED VALUE CHAIN

Fiber installation & automatic laying of energy cables with Clean&Fast solutions Wide range of surface mining segments (bauxite, gypsum, iron, potash..)



Strategic pillars

Clean & fast solutions for each application

Digital & connected systems

Complete package of integrated services

Business strategy

Grow in the **rental and service** field (recurring businesses)

Leverage the **automatic laying technology** in order to become the reference for Fiber and renewables projects

Develop advanced technologies for smart mining



EQUIPMENT SUPPLIER

Design & production of railway solutions keeping the core competence in the catenary installation

TECHNOLOGICAL PROVIDER

Certified & connected rail vehicles & services for electrification & maintenance



SYSTEM INTEGRATOR with TECHNOLOGICAL PARTNERSHIPS

Solutions for unmanned diagnostic and data management platform





Strategic pillars

Certified, automated and cloud connected vehicles

Artificial intelligence for unmanned diagnostic and big data management

Green approach with hybrid and bimodal solutions

Business strategy

Leverage the **competitive advantage** related to the certifications

Strengthen the positioning in the **diagnostic** systems segment

Continue to invest in R&D for the design of **hybrid** and **full-electric** vehicles

Pursue the **international growth strategy**, especially in Europe



COMPLETE TRADITIONAL OFFER

A complete package for the stringing operations



NEW DIGITAL CONCEPT

A new range of digital machines for a safe & faster jobsite



GREEN APPROACH & NEW METHODOLOGIES

New machines range full electric New methodologies for reconductoring







Strategic pillars

Digitalization for safe and efficient stringing operations

Green technologies for a sustainable jobsite

Innovative solutions for power grids maintenance

Business strategy

Enter the energy **distribution segment** in Europe and USA

Strengthen the positioning in the **strong grid business**, interconnection projects and new
generation conductors stringing especially in
Europe and North America and in the **renewable energies** sector in Oceania and USA

Develop the **reconductoring** business thanks to the new product range (CLP)

Energy Automation business strategy



COMPLEMENTARY SOLUTIONS

Design & production of HV solutions to strengthen the core competence in the energy automation




EQUIPMENT SUPPLIER

Complete portfolio of HV and MV solutions with solid technical support



>> From the development of new products to the management of complex innovative projects







Strategic pillars

T&D range of solutions for grid automation

IoT integration for energy data analytics

Diversified approach both on products and systems

Business strategy

Complete and standardize the product range

Grow in **international markets** thanks to relationship with key customers & sales network of the Stringing segment

Develop **systems engineering** to offer integrated systems with high added value and turnkey solutions

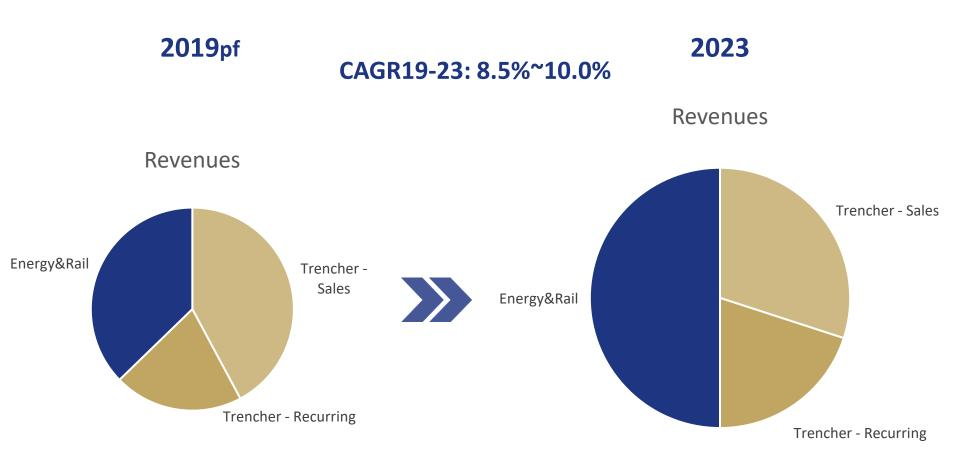
Rationalize the production structure to achieve economies of scale and improvement of margins and working capital

3 September 2020 10



	2019 pf	2023		
TURNOVER	199.6 M€	~ 170 M€	>> Growth in each business line >> Significant performance of the Energy Automation segment; Stringing segment back to historical performances	275∼290 M€ cagr ₁₉₋₂₃ : 8.5%~10.0%
			>> Focus on recurring revenues (rental & services)	
EBITDA	30 M€	22∼24 M€	>> Better mix of products & systems, premium price policy, impact of new high margin activities such as rental and hi-tech solutions	53~58 M€ cagr ₁₉₋₂₃ : 17.0%~18.09
			>> Rationalization and standardization of the products portfolio	Cugi ₁₉₋₂₃ . 17.070 10.0
			>> Broadly stable fixed costs	J
NFP/EBITDA	4.4x	∼ 5.4x	>> Net working capital improvement and efficiency actions on inventory	∼ 1.5x
			>> Optimization of credit management policies	
			>> 2020-2023: Cumulated Capex in 4 years 60 M€, progressive reduction to 5% of the CAPEX/Revenues	





BACKLOG as at 31 August 2020: 220 M€ + 50 M€ (provisional award of RFI tender in railways business)

3 September 2020 12



- > 2020-2023 Business Plan guidelines
- > Rights issue



The Board of Directors resolved that the amount of the share capital increase will be equal to a maximum of **35 M€**

MAIN TARGETS

- >> strengthen the financial structure
- >> financing special business initiatives with significant growth in volumes & margins

ENERGY

STRINGING

Strengthening of the Group's presence in North America

ENERGY AUTOMATION

Internationalization of business activities in the geographic areas in which the main customers operate





TRENCHER

Further strengthening of the rental business



RAIL

Strengthening of diagnostic systems and development of technological platforms for the maintenance of railway networks





Notes

The pro-forma results were prepared for illustrative purposes only, and were obtained by making appropriate pro-forma adjustments to the historical data to retroactively highlight the effects of the 4Service Group's transaction, as if this transaction had occurred on 1st January 2020, instead of on 23 April 2020. The proforma results therefore include the result of the 4Service Group on the half-year basis, instead of just the results achieved within the perimeter of the Tesmec Group from the date of first consolidation (April 23, 2020).

Considering the uncertainty linked to the spread of the COVID-19 virus and the impacts on the global economy, the targets set by the Management may be susceptible to changes. These targets are set in the assumption that the pandemic situation remains stable and / or better in Europe and that it does not get worse in other areas of the world, such as the United States and Latin America

The plan doesn't include any cash in from share capital increase. 50 M€ of credit lines already collected from financial institutions

Disclaimer

The manager responsible for the preparation of the corporate accounting documents, Marco Paredi, declares, pursuant to article 154-bis, paragraph 2, of Legislative Decree No. 58/1998 ("Consolidated Law on Finance") that the information contained in this press release corresponds to the document results, books and accounting records. Note that in this press release, in addition to financial indicators required by IFRS, there are also some alternative performance indicators (e.g. EBITDA) in order to allow a better understanding of the economic and financial management. These indicators are calculated according to the usual market practice.

This press release contains some forward looking statements that reflect the current opinion of the Tesmec Group management on future events and financial and operational results of the Company and of its subsidiaries, as well as other aspects of the Group's activities and strategies. These forward looking statements are based on current expectations and assessments of the Tesmec Group regarding future events, as well as on the Group's intentions and beliefs. Considering that these forward looking statements are subject to risk and uncertainty, the actual future results may considerably differ from what is indicated in the above forward looking statements as these differences may arise from several factors, many of which lie beyond the Tesmec Group's ability to accurately check and estimate them. Amongst these - including but not limited to - there are potential changes in the regulatory framework, future developments in the market, price fluctuations and other risks. Therefore, the reader is asked to not fully rely on the content of the forecasts provided as the final results could significantly differ from those contained in these forecasts for the reasons indicated above. They have been included only with reference up to the date of the above-mentioned press release. The prospective data are, in fact, forecasts or strategic targets established within the corporate planning.

The Tesmec Group does not assume any obligation to publicly disclose updates or amendments of the forecasts included regarding events or future circumstances that occur after the date of the above-mentioned press release. The information contained in this press release is not meant to provide a thorough analysis and has not been independently verified by any third party. This press release does not constitute a recommendation for investment on the Company's financial instruments. Furthermore, this press release does not constitute an offer of sale or an invitation to purchase financial instruments issued by the Company or by its subsidiaries.

3 September 2020 15



www.tesmec.com